

AGENDA SUPPLEMENT (1)

Meeting: Local Pension Board

Place: Salisbury Room - County Hall, Bythesea Road, Trowbridge, BA14 8JN

Date: Monday 23 September 2024

Time: 10.00 am

The Agenda for the above meeting was published on 13 September 2024. Additional documents are now available and are attached to this Agenda Supplement.

Please direct any enquiries on this Agenda to Stuart Figini of Democratic Services, County Hall, Bythesea Road, Trowbridge, direct line 01225 718221 or email stuart.figini@wiltshire.gov.uk

Press enquiries to Communications on direct lines (01225)713114/713115.

This Agenda and all the documents referred to within it are available on the Council's website at www.wiltshire.gov.uk

9 Headlines & Monitoring (HAM) Report (Pages 3 - 12)

Appendix 4b – Internally Set Targets

DATE OF PUBLICATION: 18 September 2024



Agenda Item 9

Appendix 3 - Administration KPIs

An analysis of the adminisrative performance over the period

1 June 2024 - 31 August 2024



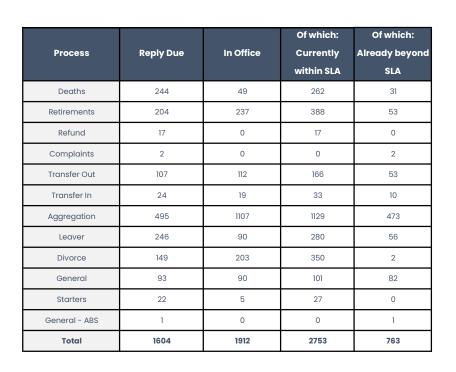
Internally set targets

The Fund's internally set administration targets are set to help met the goals of the Fund's business plan. The Fund also must meet certain disclosure targets, but these will now only be monitored on an exceptions basis (i.e. if we are failing).

Table Performance over 1 June 2024 to 31 August 2024

Priority	Dyanasa	SLA (Working days)	Taxwet I/DI	Closing cases	Terminated	Cases Open at	Cases received	Cases	Cases open at	Owen Chaman	Completed on
Category	Process	SLA (Working days)	Target KPI	prior report	Cases	Start		processed	end	Case Change	target
High	Deaths	5/10/20 days	95%	292	50	292	515	514	293		89%
High	Retirements	10/20 days	95%	381	233	381	854	794	441	•	75%
High	Refund	10 days	95%	9	8	9	182	174	17	•	98%
High	Complaints	5/46 Days	95%	3	0	3	3	4	2		75%
Medium	Transfer Out	10/20 days	90%	255	113	255	581	617	219		79%
Medium	Transfer In	10/15/20 days	90%	38	8	38	48	43	43		56%
Medium	Aggregation	23 days - 1 year	90%	1426	241	1426	812	636	1602		59%
Medium	Leaver	23 days - 46 days	90%	175	262	175	1952	1791	336	•	95%
Medium	Divorce	20 - 25 days	90%	517	5	517	1195	1360	352		77%
Medium	General	5/10/46/69 Days	90%	215	139	215	218	250	183		59%
Low	Starters	46 Days	80%	48	0	48	2047	2068	27		99%
Low	General - ABS	1/5 Days	80%	0	0	0	8	7	1		100%

*red alert shown for anything below 10% of tolerable performance





*Table 1 shows the Fund's process times against the timeframes set out

in the administration strategy



Table 2: Monthly breakdown of completion on target percentage

				Financial QTR3 Jul - Sept 2023	Financial QTR4 Oct - Dec 2023	Yearly QTR1Jan - Mar 2024	Yearly QTR2Apr - Jun 2024	July	August
Pricrity	Process	SLA (Working	Target KPI	Completed	Completed	Completed	Completed	Completed	Completed
Category	FIOCESS	days)	Turgetker	on target	on target	on target	on target	on target	on target
High High	Deaths	5/10/20 days	95%	82%	92%	77%	77%	91%	93%
High	Retirements	10/20 days	95%	75%	70%	55%	63%	75%	73%
High	Refunds	10 days	95%	99%	100%	99%	99%	99%	99%
High	Complaints	5/46 Days	95%				0%	50%	100%
Medium	Transfers Out	10/20 days	90%	61%	66%	52%	68%	53%	76%
Medium	Transfers In	10/15/20 days	90%	69%	68%	60%	44%	64%	50%
Medium	Aggregations	23 days - 1 year	90%	78%	83%	77%	68%	56%	64%
Medium	Leavers	23 days - 46 days	90%	70%	79%	84%	79%	98%	95%
Medium	Divorce	20 - 25 days	90%	80%	80%	73%	66%	81%	95%
Medium	General	5/10/46/69 Days	90%				74%	78%	75%
Low	Starters	46 Days	80%				100%	100%	100%
Low	General - ABS	47 Days	80%						100%



Table 3: 'In Office' (as at 31 August 2024)

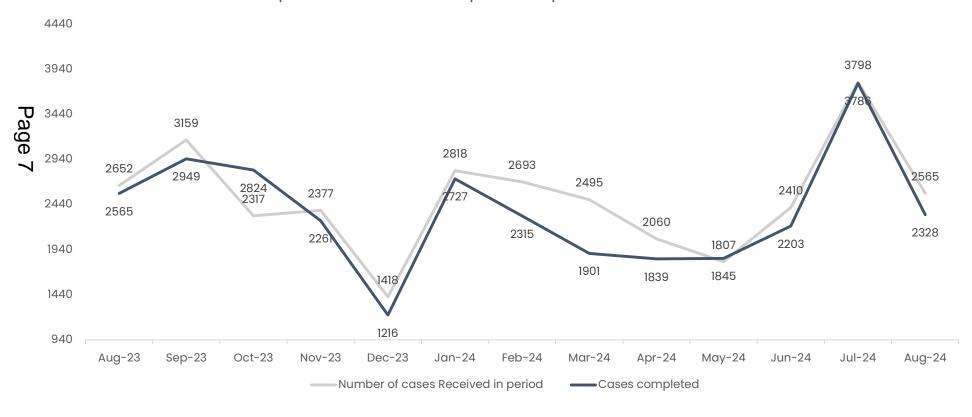
*"In Office" refers to any cases that are currently ready to be worked on

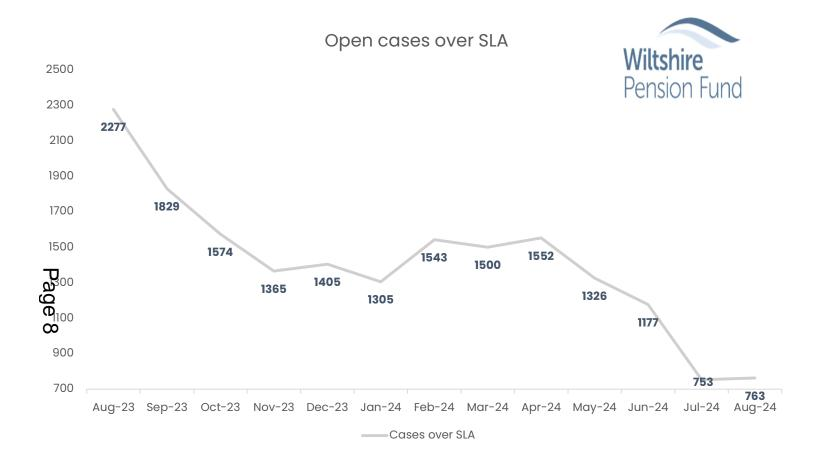
	Age analysis (working days)										
Priority leve	Process	1-40	2-6 months	6-12months	lyear +	2year +	3year +	4 year +	Total		
(tigh	Deaths	47	0	3	0	0	0	0	50		
High	Retirements	224	10	2	1	0	0	0	237		
High	Refunds	0	0	0	0	0	0	0	0		
High	Complaints	0	0	0	0	0	0	0	0		
Medium	Transfers Ou	108	12	0	0	0	0	0	120		
Medium	Transfers In	7	5	0	0	0	0	0	12		
Medium	\ggregation:	308	571	161	22	33	14	0	1109		
Medium	Leavers	212	1	1	4	1	0	0	219		
Medium	Divorce	20	1	0	0	0	0	0	21		
Medium	General	80	57	5	1	1	0	0	144		
Low	Starters	0	0	0	0	0	0	0	0		
•	Total	1006	657	172	28	35	14	0	1912		

^{*}The leaver and aggregation scores are reliant on bringing case numbers down and therefore the existing KPI target scores are likely to worsen while older cases are cleared. With Officers and working on aggregations we can see that this is starting to have an impact on the statistics.



Comparison of cases completed in period vs cases received





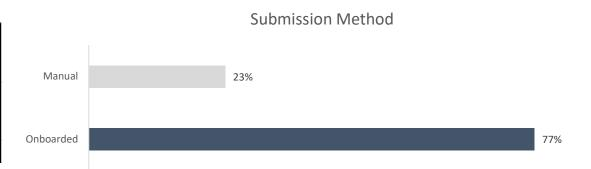
^{*}August 2024 onwards includes all cases including cases on reply due



4. i-Connect onboarding progress figures at end of period

* I-Connect onboarding resumed with effect from 01/02/2024*

Manual Submissoin s U 42 23% Onboarded 137 77% Total 179 100%



5. MSS (My Wiltshire Pension) take up

	Active	Deferred	Total
Registered	13,005	14,628	27,633
Percentage	47%	53%	100%

^{*}Excludes members with password resets or disabled account.

Page 10

Internal targets -Employers



6. i-Connect submission performance - as at 31/08/2024

		Jun			Jul			Aug	
			Submitted			Submitted			Submitted
Size of Sche	On-time	Late	on Target	On-time	Late	on Target	On-time	Late	on Target
Small	16	78	17%	22	85	21%	21	71	23%
Medium	0	12	0%	1	9	10%	1	10	9%
Large	0	2	0%	1	11	8%	0	71	0%
Total	16	92	15%	24	105	19%	22	152	13%

^{*}size of scheme - small <250members, medium 250 members +, large >1000 members

^{*}Newly onboarded employers are not included with the performance statistics as typically more support is needed in the initial months and therefore the normal deadlines do not apply.

^{*}All employers onboarded on to i-Connect are required to submit their return by the 10th of the month following the month the data relates to.

 $^{{\}rm *Figures\ pulled\ within\ the\ period\ required\ for\ the\ report\ -\ any\ submissions\ outside\ these\ dates\ will\ not\ be\ included}$

tPR Data performance measures

The Pension Regulator (tPR) helps regulate each LGPS's Fund compliance with various legislation. In respect of administrative performance, tPR focuses on Common and Conditional data measures. The Fund is required to submit its scores against these measures each year as part of its Scheme Return



tPR Common Data

Percentage score at 05 September 2024 Common Data various data measures it expects all Pension Funds to hold (e.g., name, address etc).



tPR Conditional Data

Percentage score at 05 September 2024

Conditional/Scheme Specific data scores are those data types which are needed for the administration of that specific scheme. For the LGPS, the Scheme Advisory Board (SAB) has determined the relevant data items.



Active Annual Benefit Statements (ABS)

Percentage score at 31 August 2024

The Fund is required under the LGPS Regulations to produce active ABSs by the 31 August of each year The Fund currently uploads all ABS to the member portal. *stats for available data*



Pension Saving Statements

Percentage score at 31 August 2024 - data not yet available

All Pension Saving Statements for members with of Pension Input amoutn greater than £50,000 for the 2023/24 tax year will be sent prior to 5th October. We are currently liaising with employers to obtain the final pay data for the affected members to enable us to finalise the calculations.

This page is intentionally left blank